ZA Freestanding Tub Filler

FEATURES

- Hand-crafted, individually polished artisan spouts
- Smooth handle control with COMFORT GLIDE® technology
- Diamond-Like Carbon (DLC) coated ceramic cartridge for ultimate durability
- Lever handle
- Brass construction
- For use with freestanding tub filler base rough-in (TBN01105U)
- Includes 1.75 gpm handshower
- Balanced COMFORT WAVE® technology with wide
- coverage rinse & wash
- Meets 2018 California Water Efficiency appliance and leakage regulations by CEC

REQUIRED COMPONENTS

TBN01105U (Sold Separately) Freestanding Tub Filler Base Rough-In

COLORS/FINISHES

#CP Polished Chrome

Made to Order

#XBC Polished Nickel and Brushed Nickel

PRODUCT SPECIFICATION

Tub filler trim shall have a brass construction. Product shall have a lever handle. Product shall include handshower and shower hose. Product requires TBN01105U rough-in, sold separately. Product shall be TOTO Model TBP03301U#_

CODES/STANDARDS

- Meets or exceeds ASME A112.18.1/CSA B125.1
- Certifications: IAPMO(cUPC), EPA WaterSense, State of Massachusetts and others
- Code Compliance: UPC, IPC, NSPC, NPC Canada, and others
- California Green Building Code, City of Los Angeles Water Efficiency Ordinance
- Complies with CA Prop 65 warning requirements









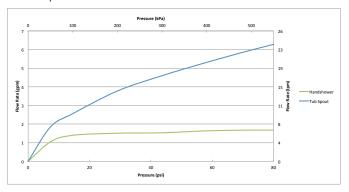
ZA Freestanding Tub Filler

SPECIFICATIONS

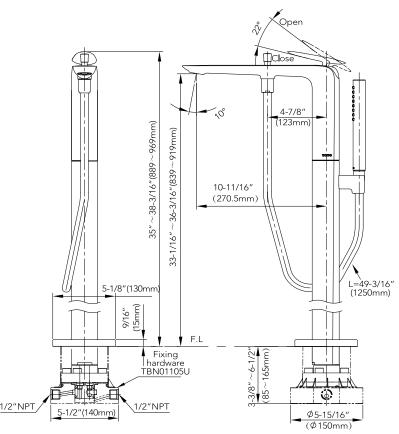
Material	Brass
Maximum Shower Flow Rate	1.75 gpm (6.6 lpm)
Warranty	Lifetime Limited Warranty (Residential Use) One Year (Commercial Use)

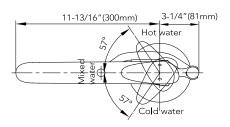
INSTALLATION NOTES

- Check local codes for requirements on installing an ASSE 1070/ASME A112.1070/CSA B125.70 compliant device in series with the tub filler
- Freestanding tub filler base rough-in TBN01105U sold separately
- Please refer to the TBN01105U spec sheet for more required installation details



DIMENSIONS





NOTE: The unit of the above dimensions is inches (mm). Tub filler base sold separately.