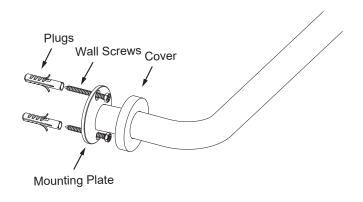
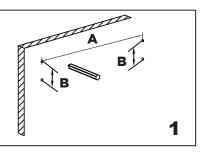
GRAB BARS SERIES PERSONAL GRAB BAR

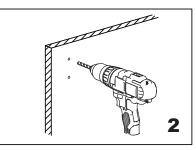
8289502

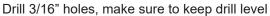



Tools required for installation		
		<u>e</u> e
Level	Pencil	Wrench
		TITIT
Screwdriver	Drill	Hammer



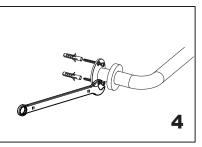
Mark (on the wall) locations of plugs through mounting plate using a pencil, refer to Fig.1



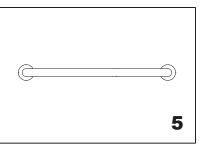




Insert plugs into drilled holes, using a hammer to tap the plugs in, be careful not to break tile



Driver bolt nut directly into holes



Tighten the cover on the Mounting plate