

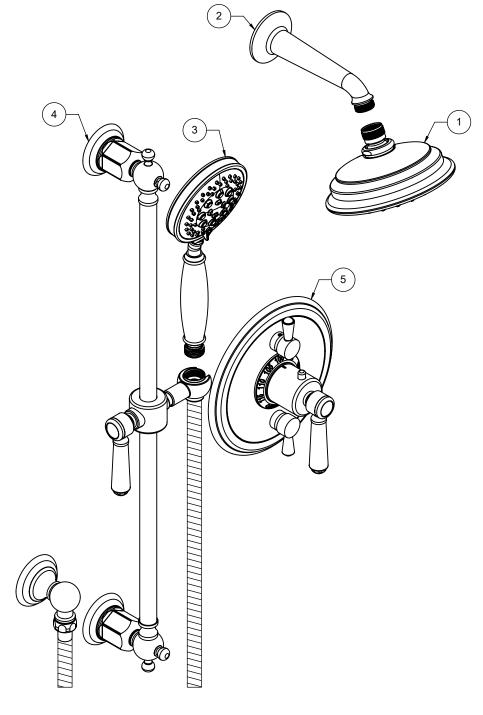
# <u>Montecito</u>™

### StyleTherm® 1/2" Thermostatic Shower System

KT13-33.FR

"ZZ" denotes finish, "FR" denotes flow rate

Item	Model	Description	Links
1	SH-073.FR-ZZ	5-5/8" Multi-Function Showerhead	Specification Sheet
2	SH-01.6-ZZ	One Piece 6" Shower Arm & Flange	Specification Sheet
3	HS-073.FR-ZZ	4-1/8" Brass Multi-Function Handshower	Specification Sheet
4	9129-33-ZZ	Slide Bar Handshower Kit	Specification Sheet
5	TO-TH2L-33-ZZ	StyleTherm® Trim Only with Dual Volume Control	Specification Sheet





## <u>SHOWERHEAD</u>

#### 5-5/8" MULTI-FUNCTION TRADITIONAL

#### Features

- 1/2" FIP inlet
- 3 function: rain, air & massage
- Self-cleaning rubber jets Solid brass pivot ball & body
- 5-5/8" diameter, gray face Available in 28 finishes including 13 PVD finishes
- Replace .FR with desired max flow rate: SH-073.25 for 2.5 gpm SH-073.20 for 2.0 gpm SH-073.18 for 1.8 gpm

SH-073.25 SH-073.20 SH-073.18

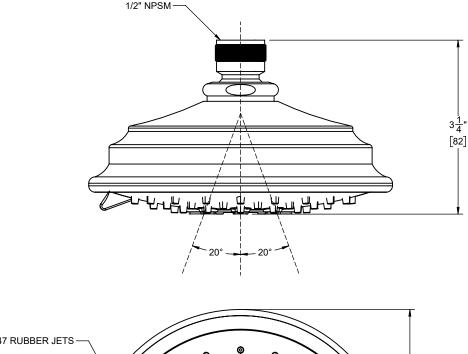


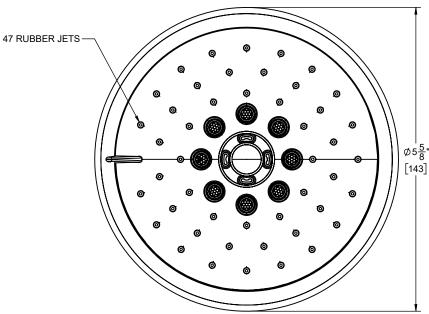


#### Codes/Standards

Product meets or exceeds the following:

- ASME A112.18.1/CSA B125.1
- CEC (1.8 gpm) DOE (2.5, 2.0, & 1.8 gpm) Commonwealth of MA
- EPA WaterSense Showerhead (2.0 gpm)





**DIMENSIONS SHOWN TO NEAREST 1/16"** [DIMENSIONS SHOWN TO NEAREST 1MM]

SPECIFICATION SUBJECT TO CHANGE WITHOUT NOTICE

One Piece 6" Shower Arm & Flange

#### **Features**

- Available in 28 finishes including 13 PVD finishes
- All brass construction



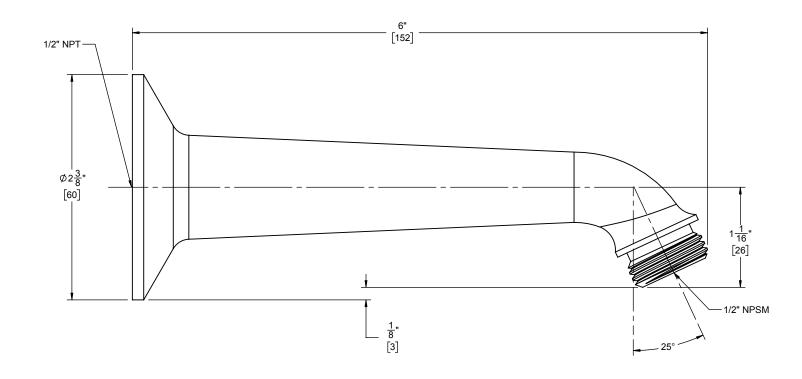
#### Codes/Standards

Product meets or exceeds the following:

ASME A112.18.1/CSA B125.1



SH-01.6





### <u>Handshower</u>

#### 4-1/8" MULTI-FUNCTION TRADITIONAL HANDSHOWER

#### **Features**

- 1/2" MIP inlet
- 3 function handshower: rain, air, & massage
- Self cleaning rubber jets
- Brass body
- 4-1/8" diameter, gray face Replace .FR with desired max flow rate: HS-073.25 for 2.5 gpm HS-073.20 for 2.0 gpm HS-073.18 for 1.8 gpm Over 28 finishes including 13 PVD finishes

### **Codes/Standards Applicable**

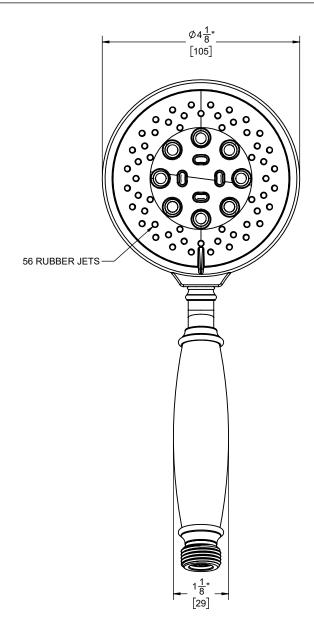
Product meets or exceeds the following:
• ASME A112.18.1/CSA B125.1

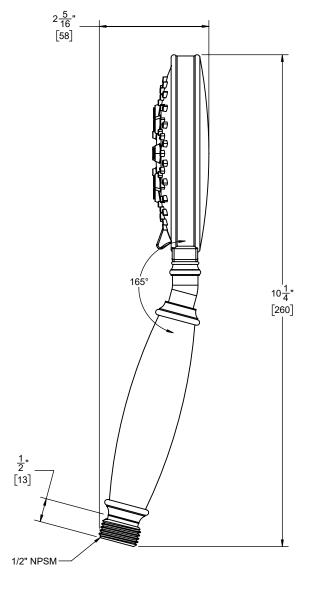
- CEC (1.8 gpm)
  DOE (1.8. 2.0, & 2.5 gpm)
  Commonwealth of MA
- EPA WaterSense (2.0 gpm)



HS-073.18 HS-073.20 HS-073.25







ALL DIMENSIONS SHOWN TO NEAREST 1/16" [ALL DIMENSIONS SHOWN TO NEAREST 1MM]



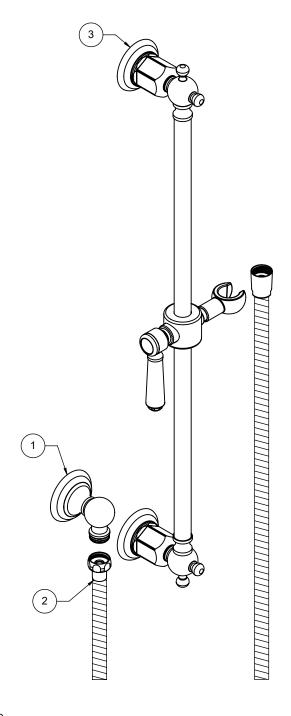
# <u>Montecito</u>™

### Slide Bar Handshower Kit

9129-33

		<b>.</b>
"77"	denotes	finish

Item	Model	Description	Links
1	SH-10-42-ZZ	Decorative Supply Elbow	Specification Sheet
2	HS-68-ZZ	68" Brass Hose for Handshower	Specification Sheet
3	SB-33-ZZ	Wall Mounted Slide Bar	Specification Sheet





# StyleTherm<sup>®</sup>

1/2" Thermostatic Valve w/ Dual Volume Control Trim Only

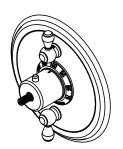
#### **Features**

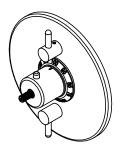
- · Over 30 finishes including 12 PVD finishes
- All brass construction
- · Contemporary or traditional faceplate
- Engraved brass temperature ring
- 100°F safety stop button with manual override
- Contemporary or traditional volume control handle
- Tub spout flow rate: 10 gpm (37.9 L/m) max Handles & tub spouts to match all California Faucets series See www.calfaucets.com for complete selection

#### **Codes/Standards Applicable**

Specified model meets or exceeds the following: • ASME A112.18.1-2005/CSA B125.1-05

- ASSE 1016ADA (with lever handles)
- Listed IAPMO/ UPC





TO-TH2L-XX

### XX = Series Handle & Tub Spout

