

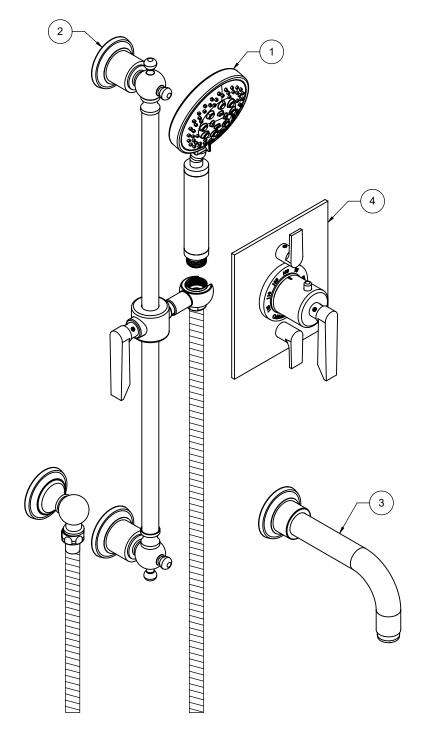
Rincon Bay™

StyleTherm® 1/2" Thermostatic Shower System

KT06-45.FR

"ZZ" denotes finish, "FR" denotes flow rate

Item	Model	Description	Links
1	HS-083.FR-ZZ	4-1/8" Brass Multi-Function Handshower	Specification Sheet
2	9129-45-ZZ	Slide Bar Handshower Kit	Specification Sheet
3	TS-45-ZZ	Wall Tub Spout	Specification Sheet
4	TO-THF2L-45-ZZ	StyleTherm® Trim Only with Dual Volume Control	Specification Sheet





<u>Handshower</u>

4-1/16" MULTI-FUNCTION CONTEMPORARY HANDSHOWER

Features

- 1/2" MIP inlet
- 3 function handshower: rain, air, & massage
- Self cleaning rubber jets
- Brass body
- 4-1/16" diameter, gray face
- Replace .FR with desired max flow rate: HS-083.25 for 2.5 gpm HS-083.20 for 2.0 gpm HS-083.18 for 1.8 gpm Over 28 finishes including 13 PVD finishes

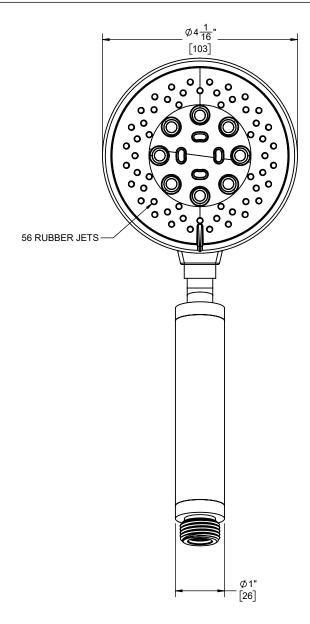
Codes/Standards ApplicableProduct meets or exceeds the following:

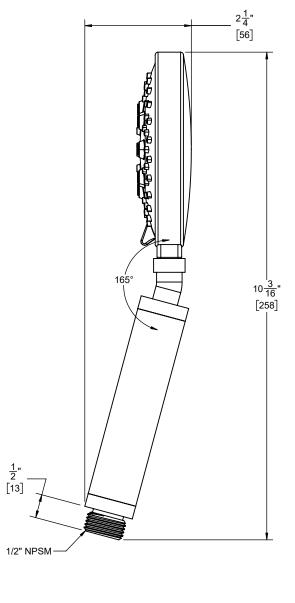
- ASME A112.18.1/CSA B125.1
- CEC (1.8 gpm) DOE (1.8. 2.0, & 2.5 gpm)
- Commonwealth of MA
- EPA WaterSense (2.0 gpm)



HS-083.18 HS-083.20 HS-083.25







ALL DIMENSIONS SHOWN TO NEAREST 1/16" [ALL DIMENSIONS SHOWN TO NEAREST 1MM]



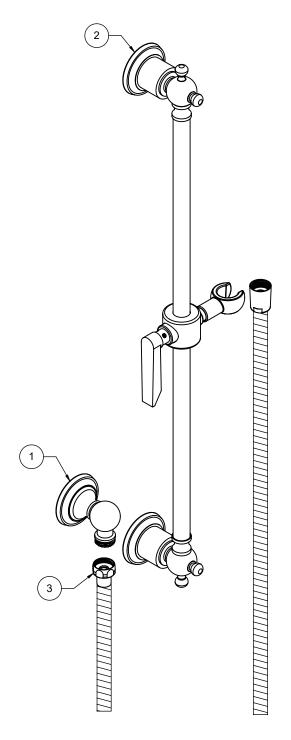
Rincon Bay™

Slide Bar Handshower Kit

9129-45

"ZZ" der	otes	finish
----------	------	--------

Item	Model	Description	Links
1	SH-10-48-ZZ	Decorative Supply Elbow	Specification Sheet
2	SB-45-ZZ	Wall Mounted Slide Bar	Specification Sheet
3	HS-68-ZZ	68" Brass Hose for Handshower	Specification Sheet





Rincon Bay

Wall Tub Spout

Features

- · Available in 28 finishes including 13 PVD finishes
- · All brass construction
- Max flow rate: 16gpm (60.6 L/min)
- For use with StyleTherm, 3-VR or 2-VR valves

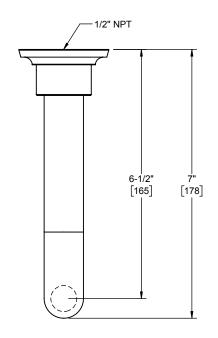


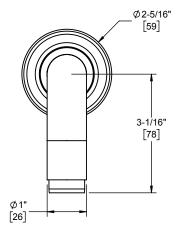
Codes/Standards

Product meets or exceeds the following:

ASME A112.18.1/CSA B125.1







Through-Hole Specifications				
<u>Min</u>	Recommended	Max		
Ø1" [25]	Ø 1-1/4" [32]	Ø1-9/16" [40]		

Dimensions are inches, rounded to 1/16" [Dimensions in brackets are mm, rounded to 1mm]



Rincon Bay

TO-THF2L-45

TO-THF2L-45X

STYLETHERM TRIM ONLY W/ DUAL VOLUME CONTROL

Features

- 100°F safety stop button with manual override 6" by 5-1/4" rectangular faceplate; flat profile Engraved brass temperature ring Dual integral volume controls
 All brass construction

- Over 30 finishes including 15 PVD finishes

Codes/Standards Applicable

Product meets or exceeds the following:

• ASME A112.18.1/CSA B125.1

• ASSE 1016

- ADA compliant (with lever handles)



TO-THF2L-45X SHOWN

